

PSk2-40 CS-G125-40/4

Solar Surface Pump System

System Overview

Head max. 40 m Flow rate max. 268 m³/h

Technical Data

Controller PSk2-40

- High efficiency solar pump controller
- Hybrid power (solar / grid / generator) support with LORENTZ SmartSolution
- Inputs for water meter, pressure sensors, digital switches
- Simple configuration with LORENTZ PumpScanner Android™App
- Onboard data logging and system monitoring
- Inbuilt applications for constant pressure, constant flow and daily amount
- Integrated Sun Sensor
- Active temperature management
- Integrated MPPT (Maximum Power Point Tracking)

 Power
 max. 37 kW

 Input voltage
 max. 850 V

 Optimum Vmp**
 > 575 V

 Motor current
 max. 65 A

 Efficiency
 max. 98 %

 Ambient temp.
 -30...50 °C

 Enclosure class
 IP54

Motor AC DRIVE CS-G 30kW/4p

- Highly efficient 3-phase AC motor
- Frequency: 25...50 Hz

Motor speed 740...1.480 rpm
Power factor 0,86
Insulation class F
Enclosure class IPX4

Pump End PE CS-G125-40/4

- Premium materials
- Optional: dry running protection
- Centrifugal pump



Pump Unit PUk2-40 CS-G125-40/4 (Motor, Pump End)

Water temperature max. 90 °C Suction head acc. to COMPASS sizing

Standards

 ϵ

2006/42/EC, 2004/108/EC, 2006/95/EC

IEC/EN 61702:1995, IEC/EN 62253 Ed.1

The logos shown reflect the approvals that have been granted for this product family. Products are ordered and supplied with the approvals specific to the market requirements.

**Vmp: MPP-voltage under Standard Test Conditions (STC): 1000 W/m² solar irradiance, 25 °C cell temperature



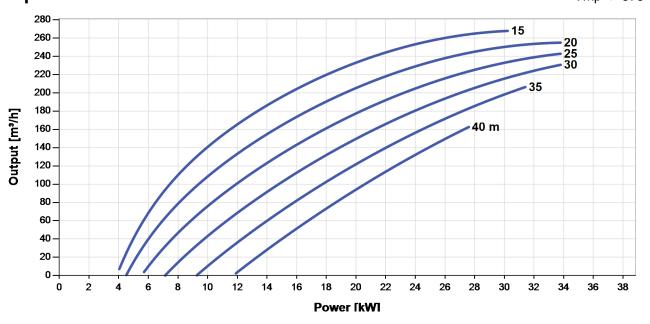




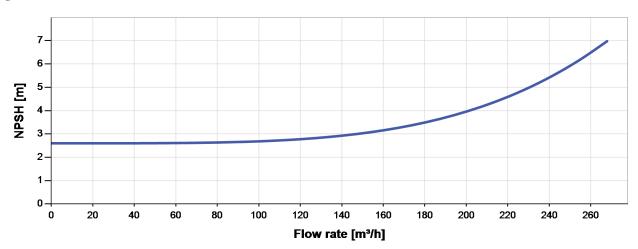
PSk2-40 CS-G125-40/4

Solar Surface Pump System

Pump Chart Vmp* > 575 V



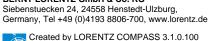
NPSH



The NPSH (Net Positive Suction Head) is NOT the operating suction head. To calculate the operating suction head please refer to the installation manual.

 ${}^{\star}\text{Vmp: MPP-voltage under Standard Test Conditions (STC): } 1000 \text{ W/m}{}^{2} \text{ solar irradiance, } 25 \text{ }^{\circ}\text{C cell temperature}$





BERNT LORENTZ GmbH & Co. KG



PSk2-40 CS-G125-40/4

Solar Surface Pump System

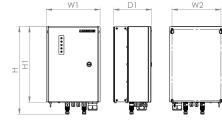
Dimensions and Weights

Controller

H = 500 mmH1 = 450 mmH2 = 421 mmW1 = 320 mmW2 = 290 mm

D = 9.0 mm

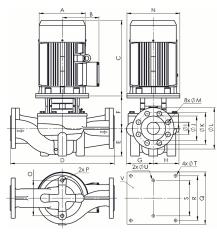
D1 = 226 mm



Pump Unit

A = 400 mm B = 310 mmC = 660 mmD = 800 mmE = 215 mmF = 314 mmG = 272 mmH = 248 mmI = 125 mmJ = 184 mm

K = 210 mmL = 250 mmM = 18 mmN = 400 mmO = 230 mmP = M16



Net weight

Controller	18 kg
Pump Unit	492 kg
Motor	240 kg
Pump End	252 kg